
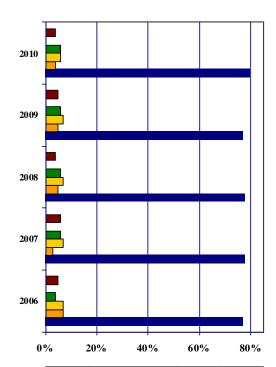
DEGREES AWARDED BY ETHNICITY 2006-2010



Degrees Awarded reflect recipients during July 1, 2009- June 30, 2010

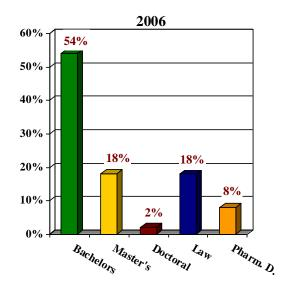


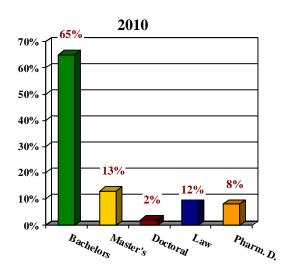
	2006	2007	2008	2009	2010
■ Non Resident Alien	5%	6%	4%	5%	4%
☐ American Islander	<1	<1%	<1%	<1%	<1%
Asian/Pacific Islander	4%	6%	6%	6%	6%
□Hispanic	7%	7%	7%	7%	6%
■White	7%	3%	5%	5%	4%
■ Black	77%	78%	78%	77 %	80%



TOTAL DEGREES AWARDED BY LEVEL 2006-2010

Level	2006	2007	2008	2009	2010
Bachelors	581	780	807	920	797
Master's	190	151	212	189	158
Doctoral	19	42	25	24	25
Law	195	202	181	201	140
Pharm. D.	89	108	126	116	94
Total	1,074	1,283	1,351	1,450	1,214

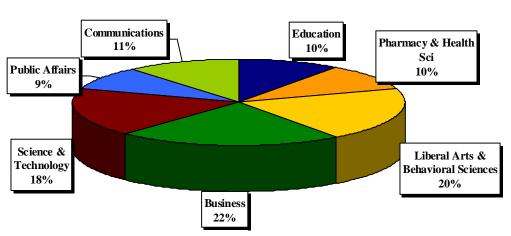






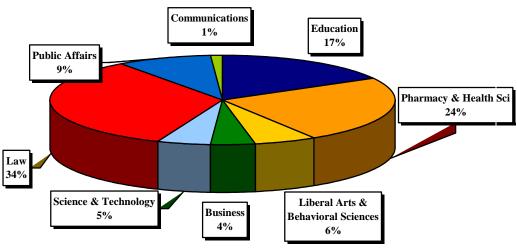
Percentage of Undergraduate Degrees By School/ College

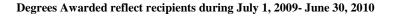
2010



Percentage of Graduate & Professional Degrees By School/ College

2010







BACHELORS DEGREES CONFERRED BY SCHOOLS/COLLEGES 2006-2010

COLLEGE/SCHOOL/	2006	2005	2000	2000	2010
DEPARTMENT	2006	2007	2008	2009	2010
COLLEGE OF LIBERAL ARTS/					
BEHAVIORAL SCIENCES					
English- B.A.	3	4	8	6	8
French- B.A.	0	0	1	0	0
Fine Arts B.A.	0	0	0	0	1
Spanish- B.A.	3	1	2	6	4
Art- B.A.	0	1	9	4	2
Music- B.A.	4	2	10	5	11
Theater /Cinema- B.A.	2	6	4	8	5
History- B.A.	5	3	7	5	10
Child & Family DevB.S.	28	11	4	3	5
Dietetics-B.S.	3	1	3	6	1
Food & Nutrition-B.S.	0	0	0	0	0
Human Services & Consumer Sciences-B.S.	2	26	20	29	4
Psychology-B.A.	31	36	44	38	24
Sociology- B.A.	17	11	11	12	14
Social Work- B.A.	31	28	28	34	22
Economics-B.A.	4	1	0	2	6
Health & Physical Education, General-B.S.	0	0	0	0	0
General Studies Option I-B.A.	1	5	12	29	43
General Studies Option II-B.A.		0	0	2	2
Total	134	136	163	189	162



BACHELORS DEGREES CONFERRED BY SCHOOLS/COLLEGES 2006-2010

(Continued)

			-	-	
COLLEGE/ SCHOOL/					
DEPARTMENT	2006	2007	2008	2009	2010
SCHOOL OF BUSINESS					
Accounting-B.B.A.	32	43	45	51	41
Management-B.B.A.	62	74	86	86	86
Finance -B.B.A.	12	36	33	25	19
Marketing-B.B.A.	42	39	58	60	29
Total	148	192	222	222	175
SCHOOL OF SCIENCE AND					
TECHNOLOGY					
Airway/Aviation Science MgtB.S.	4	3	2	3	8
Airway Science Computer SciB.S.	3	5	2	1	1
Aviation Science and Tech.	0	0	0	0	3
Biology-B.S.	54	82	66	75	77
Building Construction MgtB.S.	0	3	2	0	2
Chemistry-B.S.	9	19	11	24	11
Civil Engineering-B.S.	5	1	10	7	9
Computer Engineering Tech	-	-	-	6	5
Computer Science- B.A.	19	20	6	12	9
Construction Technology-B.S.	0	2	3	0	1
Drafting & Design TechB.S.	3	5	4	5	3
Electromechanical Tech. /TechnB.S.	0	0	0	0	0
Electronics Eng. Tech-B.S.	12	17	13	11	9
Electronics-B.S.	2	2	0	0	0
Mathematics-B.S.	16	15	9	9	7
Physics-B.S.	0	0	0	0	1
Total	127	174	128	153	146



BACHELORS DEGREES CONFERRED BY SCHOOLS/COLLEGES 2006-2010

(Continued)

COLLEGE/ SCHOOL/					
DEPARTMENT	2006	2007	2008	2009	2010
COLLEGE OF EDUCATION					
Interdisciplinary Studies-B.S.	13	18	44	42	34
Bilingual Education-B.S.	1	0	0	0	0
Early Childhood Education-B.S.	6	12	4	0	0
Special Education, Interdis-B.S.	2	1	0	0	1
Health Studies-B.S.	13	10	12	25	21
Human Performance-B.S.	14	18	15	23	25
Total	49	59	75	90	81
COLLEGE OF PHARMACY & HEALTH					
SCIENCES					
Environmental Health-B.S.	4	14	4	11	8
Health Administration-B.S.	8	47	32	44	39
Health Information Management-B.S.	8	10	13	16	6
Medical Technology-B.S.	3	0	3	0	0
Respiratory Therapy-B.S.	5	7	7	21	16
Clinical Laboratory Science-B.S.	0	8	13	14	10
Total	28	86	72	106	79



BACHELORS DEGREE CONFERRED BY SCHOOL/COLLEGES 2006-2010

(Continued)

COLLEGE/ SCHOOL/ DEPARTMENT	2006	2007	2008	2000	2010
	2000	2007	2008	2009	2010
SCHOOL OF PUBLIC AFFAIRS					
Public Affairs-B.S.	6	4	2	4	4
Political Science-B.A.	6	16	12	17	14
Administration of Justice–B.A.	30	57	58	61	52
Total	42	77	72	82	70
SCHOOL OF COMMUNICATIONS					
Communications	0	0	0	0	1
Entertainment and Rec Industry	0	0	0	0	3
Journalism- B.A.	20	19	28	29	29
Speech Communication- B.A.	13	17	18	18	23
Telecommunications- B.A.	20	20	29	31	28
Total	53	56	75	78	84

GRADUATE AND PROFESSIONAL DEGREES CONFERRED BY SCHOOLS/COLLEGES 2006-2010

COLLEGE/SCHOOL/	•005	•••	• • • • •	• • • • •	2010
DEPARTMENT	2006	2007	2008	2009	2010
COLLEGE OF EDUCATION					
MASTER'S					
Counselor Education-M.Ed.	23	11	34	23	21
Curriculum & Instruction-M.Ed.	6	5	17	10	9
Educational Administration-M.Ed.	32	26	26	27	12
Health-M.S.	9	3	8	5	5
Human Performance -M.S.	1	4	3	3	6
Technology Teacher Education-M.S.	4	0	0	0	0
DOCTORATE					
Counselor Education-Ed.D.	5	15	6	3	5
Curriculum & Instruction-Ed.D.	13	14	2	5	5
Educational Administration-Ed.D.	0	8	5	5	9
Total	93	86	101	81	72



GRADUATE AND PROFESSIONAL DEGREES CONFERRED BY SCHOOLS/COLLEGES

2006-2010

(Continued)

COLLEGE/ SCHOOL/	-	_	_	-	
DEPARTMENT	2006	2007	2008	2009	2010
LIBERAL ARTS/BEHAVIORAL					
SCIENCES					
MASTER'S					
Psychology-M.A.	10	7	15	12	7
Sociology-M.A.	8	7	7	4	3
English -M.A.	4	0	4	1	0
History-M.A.	1	2	0	3	1
Human Services & Consumer SciM.S.	9	12	4	10	13
Fine Arts- M.A.	0	1	0	0	0
Total	32	29	30	30	24
SCHOOL OF BUSINESS					
Business Administration.–M.B.A.	34	28	21	26	8
Management-M.B.A.	2	0	0	0	0
Management Information Systems-M.S.	0	1	0	6	10
Total	36	29	21	32	18
SCHOOL OF PUBLIC AFFAIRS					
MASTER'S					
Administration of Justice*	_	_	_	_	5
Public Administration-M.P.A.	9	12	18	19	26
Urban Planning & Environ. Policy-MUPEP	2	1	4	4	3
DOCTORATE					
Urban Planning & Environ. Policy-PhD.		3	4	1	4
Total	11	16	26	24	38

^{*}New Academic Program



GRADUATE AND PROFESSIONAL DEGREES CONFERRED BY SCHOOLS/COLLEGES 2006-2010

COLLEGE/ SCHOOL/					
DEPARTMENT	2006	2007	2008	2009	2010
SCHOOL OF SCIENCE AND					
TECHNOLOGY					
MASTER'S					
Industrial TechM.S.	0	2	1	2	2
Transportation, Planning & MgtM.S.	13	4	10	8	7
Biology-M.S.	8	5	8	2	3
Chemistry-M.S.	1	2	2	1	1
Mathematics-M.S.	3	2	1	1	0
Environmental Toxicology-M.S.	0	2	3	1	1
Computer Science	0	4	5	9	5
DOCTORATE					
Environmental Toxicology-Ph.D.	1	1	7	10	1
Total	26	22	37	34	20
LAW SCHOOL					
School of Law-J.D.	195	202	181	201	140
COLLEGE OF PHARMACY & HEALTH SCIENCE					
MASTER'S					
Health Care Administration-M.S.	1	2	2	2	5
DOCTORATE					
Pharmaceutical Sciences*	_	_	_	1	1
Pharmacy-Pharm.D.	89	109	126	116	94
Total	90	111	128	119	100
SCHOOL OF COMMUNICATIONS					
Communications-M.A.	10	8	15	9	5

^{*}New Academic Program

