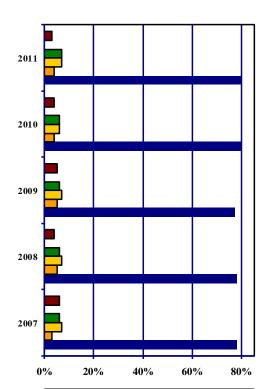
DEGREES AWARDED BY ETHNICITY 2007-2011



Degrees Awarded reflect recipients during July 1, 2010- June 30, 2011

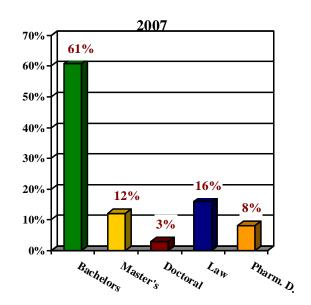


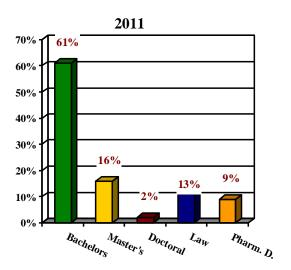
	2007	2008	2009	2010	2011
■ Non Resident Alien	6%	4%	5%	4%	3%
□ American Islander	<1%	<1%	<1%	<1%	<1%
■ Asian/Pacific Islander	6%	6%	6%	6%	7%
□ Hispanic	7%	7%	7%	6%	7%
■ White	3%	5%	5%	4%	4%
■Black	78%	78%	77%	80%	80%



TOTAL DEGREES AWARDED BY LEVEL 2007-2011

Level	2007	2008	2009	2010	2011
Bachelors	780	807	920	797	750
Master's	151	212	189	158	194
Doctoral	42	25	24	25	22
Law	202	181	201	140	161
Pharm. D.	108	126	116	94	112
Total	1,283	1,351	1,450	1,214	1,239

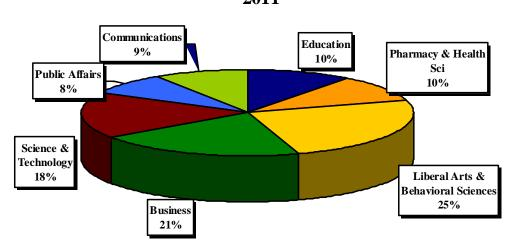






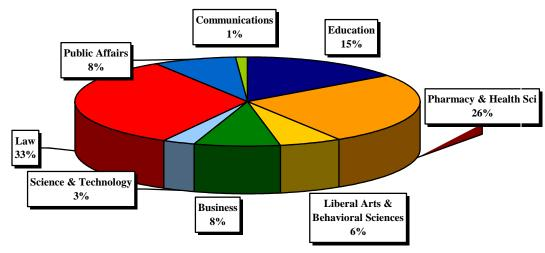
Percentage of Undergraduate Degrees By School/ College





Percentage of Graduate & Professional Degrees By School/ College

2011





BACHELORS DEGREES CONFERRED BY SCHOOLS/COLLEGES 2007-2011

COLLEGE/ SCHOOL/			-	-	
DEPARTMENT	2007	2008	2009	2010	2011
COLLEGE OF LIBERAL ARTS/					
BEHAVIORAL SCIENCES					
English- B.A.	4	8	6	8	4
French- B.A.	0	1	0	0	0
Fine Arts B.A.	0	0	0	1	0
Spanish- B.A.	1	2	6	4	1
Art- B.A.	1	9	4	2	3
Music- B.A.	2	10	5	11	10
Theater /Cinema- B.A.	6	4	8	5	1
History- B.A.	3	7	5	10	2
Child & Family DevB.S.	11	4	3	5	3
Dietetics-B.S.	1	3	6	1	3
Food & Nutrition-B.S.	0	0	0	0	0
Human Services & Consumer Sciences-B.S.	26	20	29	4	24
Psychology-B.A.	36	44	38	24	29
Sociology- B.A.	11	11	12	14	16
Social Work- B.A.	28	28	34	22	29
Economics-B.A.	1	0	2	6	1
Health & Physical Education, General-B.S.	0	0	0	0	0
General Studies Option I-B.A.	5	12	29	43	45
General Studies Option II-B.A.	0	0	2	2	5
Total	136	163	189	162	176

BACHELORS DEGREES CONFERRED BY SCHOOLS/COLLEGES 2007-2011

(Continued)

COLLEGE/SCHOOL/	2007	2000	2000	2010	2011
DEPARTMENT	2007	2008	2009	2010	2011
SCHOOL OF BUSINESS					
Accounting-B.B.A.	43	45	51	41	29
Management-B.B.A.	74	86	86	86	59
Finance -B.B.A.	36	33	25	19	21
Marketing-B.B.A.	39	58	60	29	35
Management Information Systems	0	0	0	0	2
Total	192	222	222	175	146
SCHOOL OF SCIENCE AND TECHNOLOGY					
Airway/Aviation Science MgtB.S.	3	2	3	8	1
Airway Science Computer SciB.S.	5	2	1	1	6
Aviation Science and Tech.	0	0	0	3	0
Biology-B.S.	82	66	75	77	64
Building Construction MgtB.S.	3	2	0	2	0
Chemistry-B.S.	19	11	24	11	13
Civil Engineering-B.S.	1	10	7	9	8
Computer Engineering Tech	-	-	6	5	5
Computer Science- B.A.	20	6	12	9	7
Construction Technology-B.S.	2	3	0	1	3
Drafting & Design TechB.S.	5	4	5	3	4
Electromechanical Tech. /TechnB.S.	0	0	0	0	0
Electronics Eng. Tech-B.S.	17	13	11	9	6
Electronics-B.S.	2	0	0	0	0
Mathematics-B.S.	15	9	9	7	10
Physics-B.S.	0	0	0	1	1
Public Affairs	0	0	0	0	1
Total	174	128	153	146	129



BACHELORS DEGREES CONFERRED BY SCHOOLS/COLLEGES 2007-2011

(Continued)

COLLEGE/ SCHOOL/					
DEPARTMENT	2007	2008	2009	2010	2011
COLLEGE OF EDUCATION					
Interdisciplinary Studies-B.S.	18	44	42	34	56
Bilingual Education-B.S.	0	0	0	0	0
Early Childhood Education-B.S.	12	4	0	0	0
Special Education, Interdis-B.S.	1	0	0	1	0
Health Studies-B.S.	10	12	25	21	21
Human Performance-B.S.	18	15	23	25	16
Total	59	75	90	81	93
COLLEGE OF PHARMACY & HEALTH					
SCIENCES					
Environmental Health-B.S.	14	4	11	8	5
Health Administration-B.S.	47	32	44	39	44
Health Information Management-B.S.	10	13	16	6	9
Medical Technology-B.S.	0	3	0	0	0
Respiratory Therapy-B.S.	7	7	21	16	6
Clinical Laboratory Science-B.S.	8	13	14	10	11
Total	86	72	106	79	75

BACHELORS DEGREE CONFERRED BY SCHOOL/COLLEGES 2007-2011

(Continued)

COLLEGE/ SCHOOL/ DEPARTMENT	2007	2008	2009	2010	2011
SCHOOL OF PUBLIC AFFAIRS	_				
Public Affairs-B.S.	4	2	4	4	8
Political Science-B.A.	16	12	17	14	13
Administration of Justice–B.A.	57	58	61	52	41
Total	77	72	82	70	62
SCHOOL OF COMMUNICATIONS					
Communications	0	0	0	1	0
Entertainment and Rec Industry	0	0	0	3	1
Journalism- B.A.	19	28	29	29	31
Speech Communication- B.A.	17	18	18	23	20
Telecommunications- B.A.	20	29	31	28	17
Total	56	75	78	84	69

GRADUATE AND PROFESSIONAL DEGREES CONFERRED BY SCHOOLS/COLLEGES 2007-2011

COLLEGE/ SCHOOL/ DEPARTMENT	2007	2008	2009	2010	2011
COLLEGE OF EDUCATION MASTER'S					
Counselor Education-M.Ed.	11	34	23	21	19
Curriculum & Instruction-M.Ed.	5	17	10	9	6
Educational Administration-M.Ed.	26	26	27	12	22
Health-M.S.	3	8	5	5	2
Human Performance -M.S.	4	3	3	6	3
Technology Teacher Education-M.S.	0	0	0	0	0
DOCTORATE					
Counselor Education-Ed.D.	15	6	3	5	4
Curriculum & Instruction-Ed.D.	14	2	5	5	4
Educational Administration-Ed.D.	8	5	5	9	11
Total	86	101	81	72	71

GRADUATE AND PROFESSIONAL DEGREES CONFERRED BY SCHOOLS/COLLEGES

2007-2011

(Continued)

COLLEGE/ SCHOOL/	-		-	-	
DEPARTMENT	2007	2008	2009	2010	2011
LIBERAL ARTS/BEHAVIORAL					
SCIENCES					
MASTER'S					
Psychology-M.A.	7	15	12	7	12
Sociology-M.A.	7	7	4	3	5
English -M.A.	0	4	1	0	1
History-M.A.	2	0	3	1	1
Human Services & Consumer SciM.S.	12	4	10	13	8
Fine Arts- M.A.	1	0	0	0	1
Total	29	30	30	24	28
SCHOOL OF BUSINESS					
Business Administration.—M.B.A.	28	21	26	8	30
Management-M.B.A.	0	0	0	0	0
Management Information Systems-M.S.	1	0	6	10	9
Total	29	21	32	18	39
SCHOOL OF PUBLIC AFFAIRS					
MASTER'S					
Administration of Justice*	_	_	_	5	3
Public Administration-M.P.A.	12	18	19	26	22
Urban Planning & Environ. Policy-MUPEP	1	4	4	3	7
DOCTORATE					
Urban Planning & Environ. Policy-PhD.	3	4	1	4	2
Total Total	16	26	24	38	34

^{*}New Academic Program



GRADUATE AND PROFESSIONAL DEGREES CONFERRED BY SCHOOLS/COLLEGES 2007-2011

COLLEGE/ SCHOOL/ DEPARTMENT	2007	2008	2009	2010	2011
SCHOOL OF SCIENCE AND	2007	2000	2007	2010	2011
TECHNOLOGY					
MASTER'S					
Industrial TechM.S.	2	1	2	2	3
Transportation, Planning & MgtM.S.	4	10	8	7	7
Biology-M.S.	5	8	2	3	3
Chemistry-M.S.	2	2	1	1	1
Mathematics-M.S.	2	1	1	0	3
Environmental Toxicology-M.S.	2	3	1	1	0
Computer Science	4	5	9	5	1
DOCTORATE					
Environmental Toxicology-Ph.D.	1	7	10	1	1
Total	22	37	34	20	19
LAW SCHOOL					
School of Law-J.D.	202	181	201	140	161
COLLEGE OF PHARMACY & HEALTH SCIENCE					
MASTER'S					
Health Care Administration-M.S.	2	2	2	5	16
DOCTORATE					
Pharmaceutical Sciences*	_	_	1	1	0
Pharmacy-Pharm.D.	109	126	116	94	112
Total	111	128	119	100	128
SCHOOL OF COMMUNICATIONS					
Communications-M.A.	8	15	9	5	7

^{*}New Academic Program

